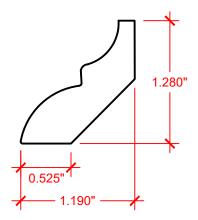
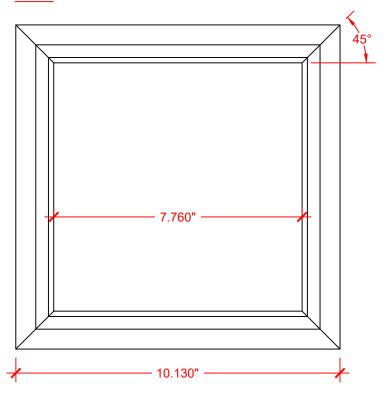
VERSATEX® BUILDING PRODUCTS

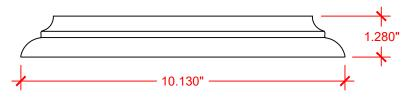
PROFILE: 1" = 1"



PLAN: 1" = 3"



ELEVATION: 1" = 3"



NOTE:

KIT CONSISTS OF:

4 - BED MOULDING PIECES AS SHOWN

4 - CONNECTORS

VERSATEX Building Products

www.versatex.com 724.857.1111

REV 7/24

BED MOULD XL KIT FOR 6" ACCENT WRAP

Scale: 1" = 1" | INSIDE DIM | Actual: $7\frac{3}{4}$ " X $7\frac{3}{4}$ "

Part NO. VM6"TRIMKITBEDXL