STANDARD TOLERANCES UNLESS NOTED OTHERWISE	MACHINING: 1/X ±1/16" .XX ±.010" .XXX ±.005" ANG. ±1/2°	WELDING: DIMENSION 0 – 10" ±1/16" DIMENSION 10" – + ±1/8" ANG. ±1/2° FINISH: TO BE SPECIFIED

NUMBER	DATE	DRAWN	REVISIONS
0	—	—	INITIAL DESIGN

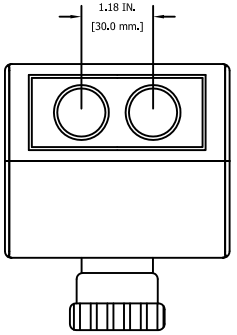

TOP VIEW

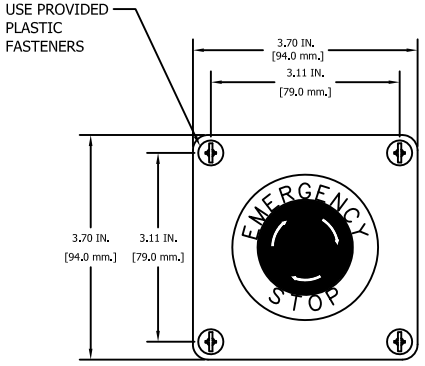

FRONT VIEW

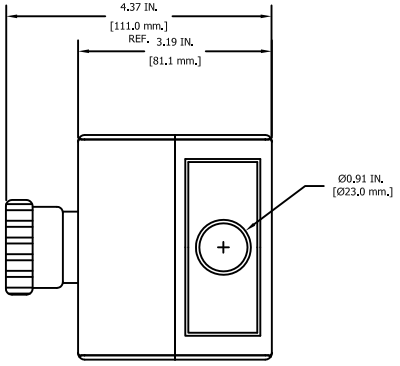

SIDE VIEW

PROJECT: PROJECT CITY, ST	064-SC-ES-REM-P ESTOP OPERATOR, REMOTE DIMENSIONAL DETAILS
ARCHITECT: –	TITLE
CONSULTANT: –	FILE NAME: 064-SC-ES-REM-P; SALES NO.: XXXXX
CONTRACTOR: –	SCALE: FULL AT 'D' SIZE
J.R. CLANCY (315)451-3440 7041 Interstate Island Rd., Syracuse, N.Y. 13209	DRAWN: DATE: DD/MM/YY; SHEET NO.: EX.XX

THIS DRAWING IS THE PROPERTY OF J.R. CLANCY INC. ANY USE AND/OR REPRODUCTION OF THIS DRAWING OR THE DESIGNS CONTAINED HEREIN, WITHOUT WRITTEN CONSENT OF J.R. CLANCY INC., IS PROHIBITED. J.R. CLANCY INC. IS NOT RESPONSIBLE FOR THE UNAUTHORIZED USE AND/OR ALTERATION OF THIS DRAWING OR THE DESIGNS CONTAINED HEREIN. THIS DRAWING IS SUBJECT TO REVIEW AND APPROVAL BY THE PROJECT'S ARCHITECT AND/OR ENGINEER, AND IS INCIDENTAL TO J.R. CLANCY'S MANUFACTURING AND/OR INSTALLATION OF THE ITEM(S) REPRESENTED HERE. COPYRIGHT 2014 J.R. CLANCY INC.